Index

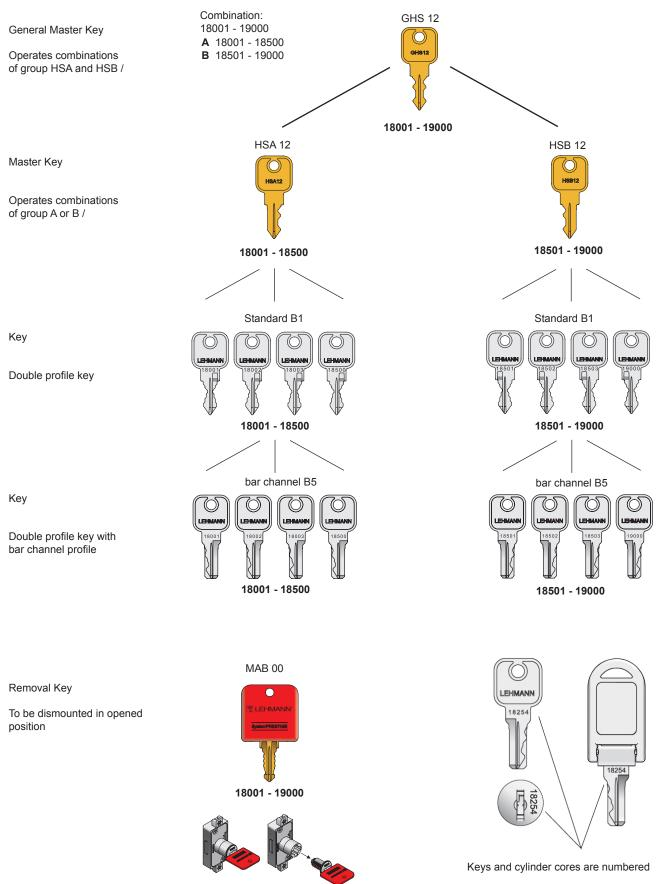
Lehmann Locks			
Cylinder + Keys	80-83		
Dial Lock	84-87		
Case locks cam locks and shooting bar locks	88-93		
Espagnolette locks	94-95		
Sliding door locks	96-97		
Pedastal locks	98-99		
Filing Cabinet locks / Side Filers	100-101		
System components	102-103		



CONVINCING SECURITY

Whether in the office, at home or on the go, those who want to be on the safe side rely on locking systems from LEHMANN. Thanks to our wide product range and innovative R+D department, you will find convincing solutions for all requirements. Whether classic or customized locking solutions – LEHMANN locks are everything but standard.

Cylinder & Keys



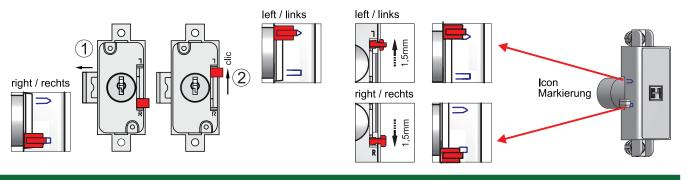
Keys and cylinder cores are numbered

Cylinder & Keys	Order - No.	Finish	BQ
			OH912
GHS 12 General Master Key	640171000 18001-19000		1
HSA 12 HSB 12		HEA12	HBB12
Master Key	640171310 A 18001-18500		1
	640171330 B 18001-19000		1
MAB 00 Removal Key	649299992 18001-19000		100
	Cylinder with key set Cylinder core including Cylinder keys, keyed on a ring nickel plated	Ø 18	B1.2
B1.2 + B1.2	248350026 18001	Keyed alike in a box 300	3000
	248350023 18001-18020	Keyed to differ in a box 300	1200
	Cylinder flexy key with standard key, keyed on a ring	18 18 18 18 18 10 18 18 18 18 18 18 18 18 18 18	B1.2
	nickel plated	Koved to differ in a here 200	1000
B1.10 + B1.2	248350014 18001-18020	Keyed to differ in a box 300	1200
Variation, finishes on request			

To adjust right - left / key retention

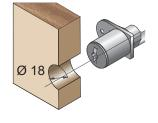
To adjust 550 / 750 right / left

To adjust key retention 550 / 750

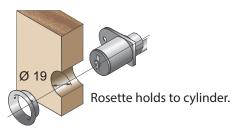


Drilling template with or without rosette

Lock without rosette. Drilling Ø 18 mm



Lock with rosette. Drilling Ø 19 mm



Advice

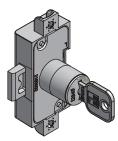
It is generally possible to use **LEHMANN** locks and locking systems in combination with additional components from other manufacturers, however it is the responsibility of the furniture maker to ensure compatibility of all parts with each other.

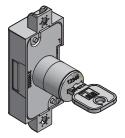
Care Advice

LEHMANN locks and fittings are manufactured to DIN EN 16014.

Operating cycles and service life of cylinder lock systems for office furniture meet the requirements specified in DIN. All mechanical components – cylinder and key in particular – are subject to mechanical wear from daily use. To prolong their service life and maintain optimum action, we recommend treating them with Interflon Fin Super after every 5000 locking cycles or once a year with a Teflon-based synthetic lubricant, eg. Interflon Fin Super.

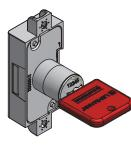
Closed

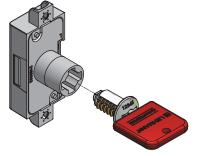




Open

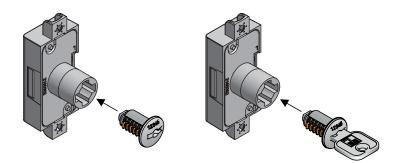
Removal



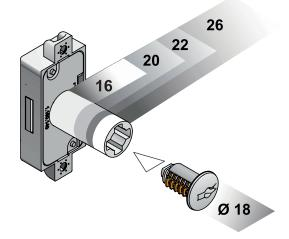


To be dismounted in opened position with removal key.

Assembly



Cylinder lengths



Basis Ø 18 mm Cylinder lengths : 16 / 20 / 22 / 26 mm

Dial Locks

Security requires no key. In order to know that valuables and personal belongings are kept safe, you need nothing but a freely selected, four-digit code. The perfect solution for keyless-access if a high number of possible combinations is required. Whether hinged-, tambour- or sliding doors –as well as pedestals with drawers – LEHMANN provides keyless security for all applications.

- Four dials for high security
- Scrambling feature of dials during opening and closing
- Code refind function
- Emergency opening feature
- Suitable for various panel thicknesses from 0.8 mm to 21 mm (steel, glass, wood ...)
- High flexibility as your individual code can be freely programmed
- Simplified logistics due to neutral delivery
- No administrative burden of key management

FREECODE

The Freecode version works in the same way as known from safes or lockers: Place valuables in the compartment, set a personal code with the "Dial Lock" and close the door. When opening the lock again the present code will be erased automatically. A new code has to be set each time the lock is open. The scrambling feature (the set code is concealed during the locking process) ensures security against unauthorized opening, even with the Freecode.

Freecode is suitable for cabinet systems with lockers in sports and recreation areas, in schools, universities, libraries, museums, shopping centers, exhibition or conference centers as well as in hotels or spas.



DIAL LOCK FREECODE



A1XBX58



Indicator for locked position



Code finding function from front

STANDARD FINISHES





White

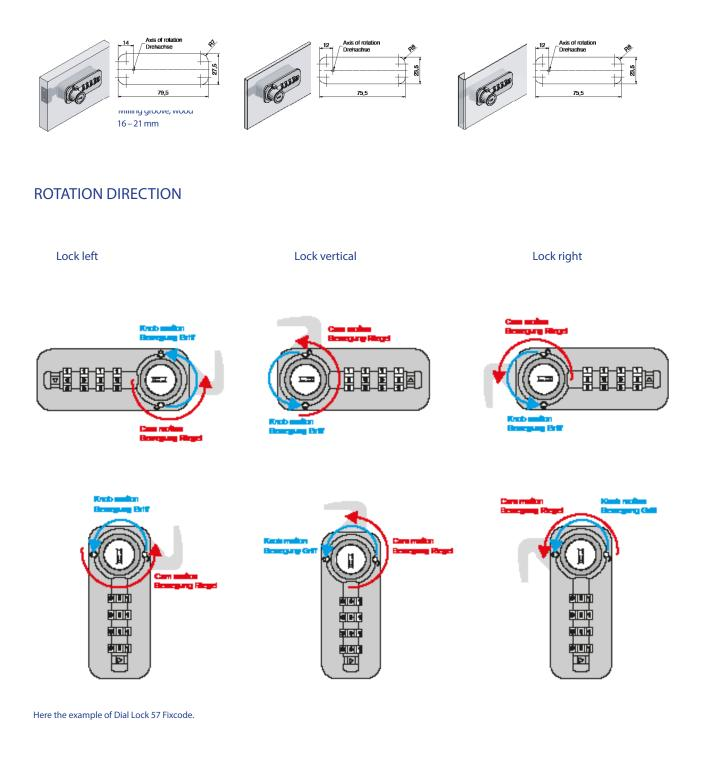


Chrome matt

TECHNICAL INFORMATION

STANDARD INSTALLATION SITUATIONS

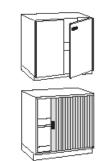
Installation in wood, glass or steel is possible with the same components if required. The milling groove and stamping configuration is identical for Freecode and Fixcode.



Fixcode

Lock for cam

Tambour locks









Lock with bolt

Central locking

Slam lock





Sliding door locks

Shooting bar lock

Filling cabinet lock















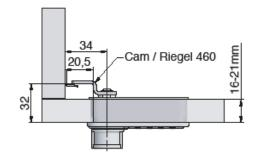
Espagnolette lock

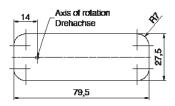




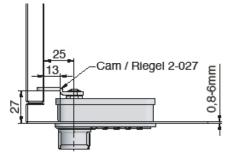
Freecode

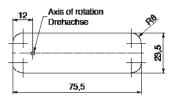
Lock for Cam



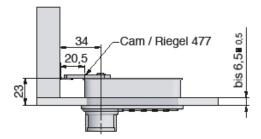


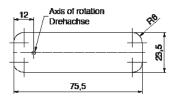
Milling groove



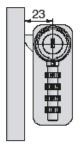


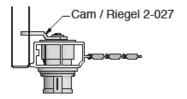
Stamping configuration

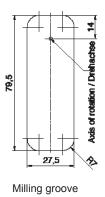




Stamping configuration

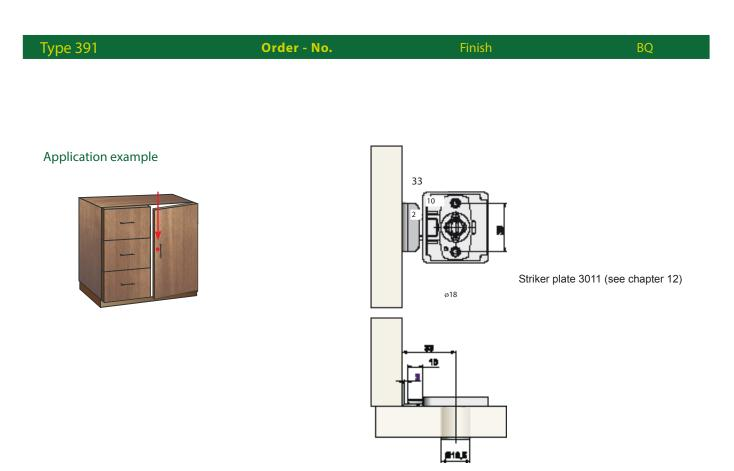








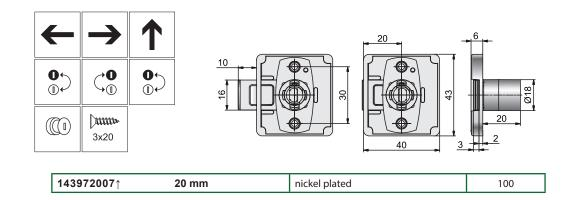
Case locks



Type 391



Case lock 391

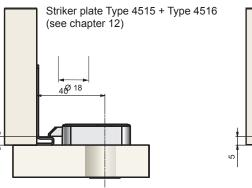


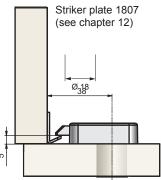


Slam Case locks



S

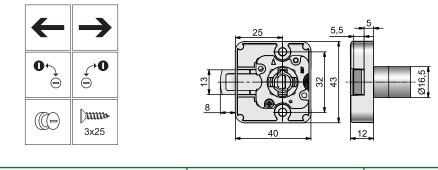




Type 584



Slam lock 584

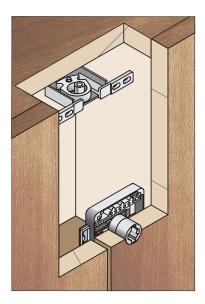


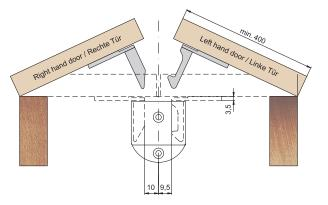
145842255 ← 2	5 mm	nickel plated	50

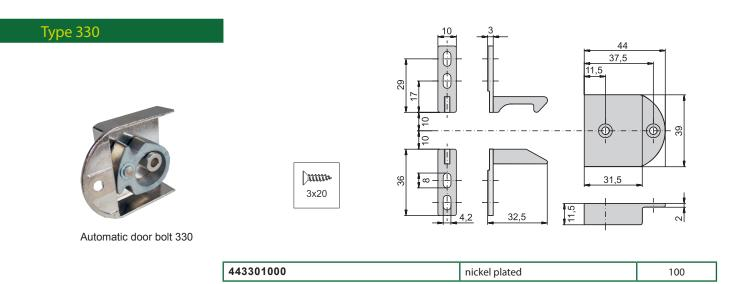


Case locks & Automatic door locks



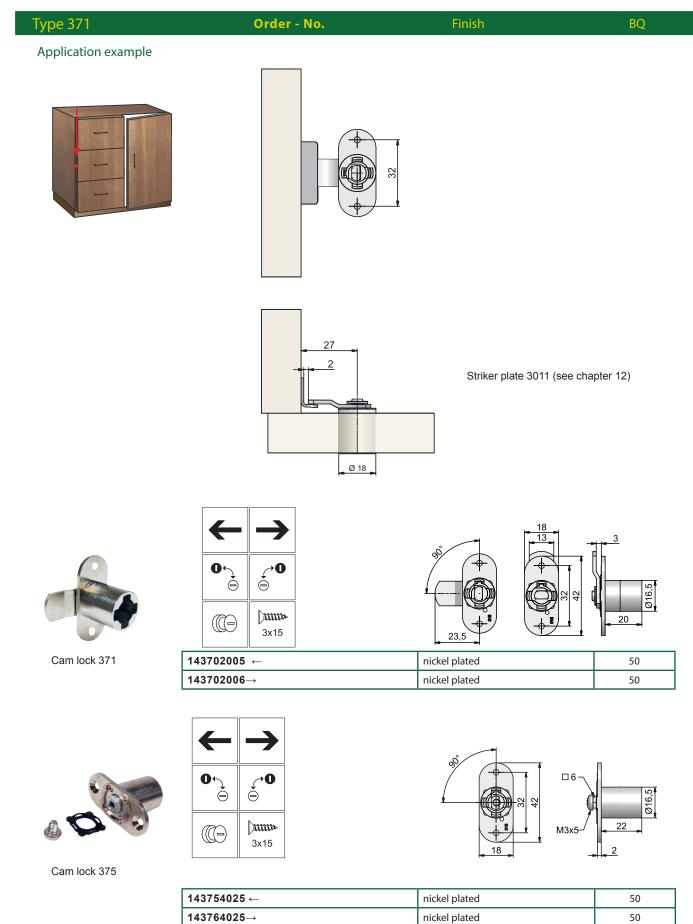








Cabinet locks

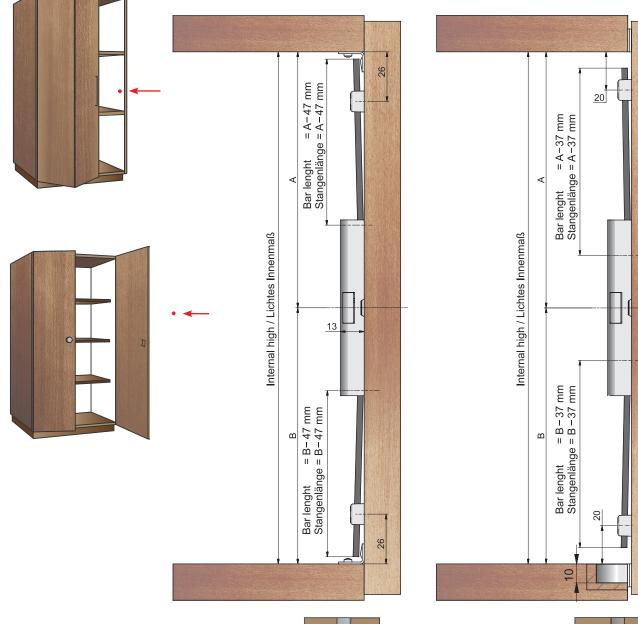


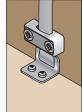


Shooting bar locks

Type 292

Application example





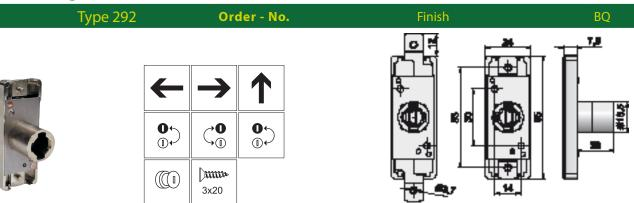
Striker plate 2211 (see page 3.13)



Striker 037 (see page 3.13)

\$20

Shooting bar locks



Shooting bar lock 292

142972005 ←	nickel plated	50
142972006→	nickel plated	50
142972007 †	nickel plated	25

System components

	Steel solid section Vollprofil 10x3	L	4,5
	540600430 600 mm	nickel plated	50
	540800430 800 mm	nickel plated	50
Shooting bar 043	541000430 1000 mm	nickel plated	50
Pod quide 041	Jump 3x20		
Rod guide 041	542920410	nickel plated	250
	3x15		

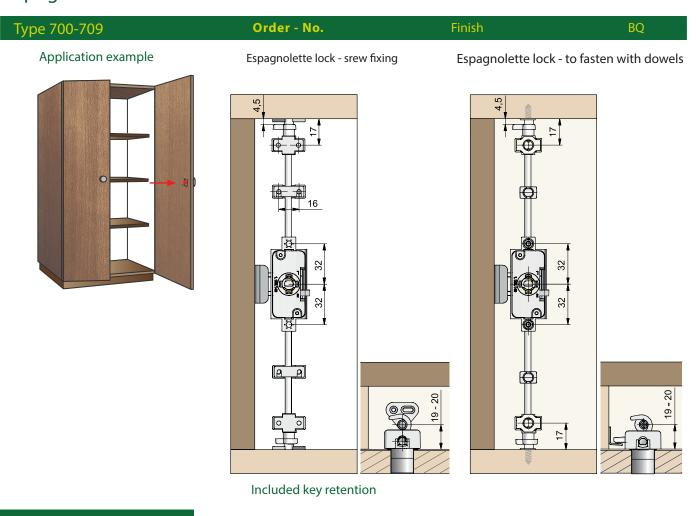
Sti

) 3x15		
442211430	nickel plated	

1000



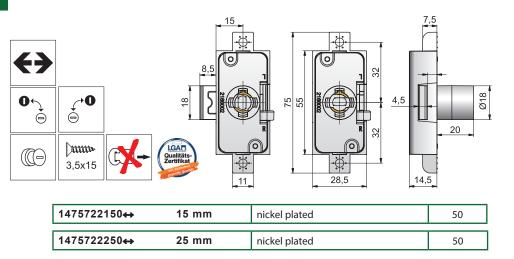
Espagnolette locks







Espagnolette lock 750





Accessories for Espagnolette

Accessories for i	_spagnor	elle		
System component	s 700-709	Order - No.	Finish	BQ
	3x25			
Locking hook 161.3		547401613	nickel plated	500
Locking hook 162.3	3x25	547401623	nickel plated	
	3x25			10,5 13,5
Rod guide 065.2		547400652	nickel plated	1000
) 3x15		01.5	
Stop metal 057		547500570	nickel plated	250
System compone				
Locking hook with dowe	5101.1	547491611	nickel plated	500
Locking hook with dowe	els 162.1	547491621	nickel plated	500
			Ø6.5 8.5	
Rod guide with dowe	els 071	547490710	nickel plated	1000
	lengths on rea i ge of sizes i			

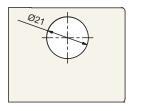


Sliding door locks

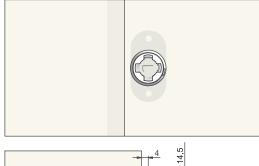
Type 501

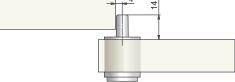
Order - No.





Drilling template without rosette





Type 501



Push cylinder 501

← ••• •••	Duna 3x15		021
14501	2005 ←	nickel plated	50



Sliding door locks

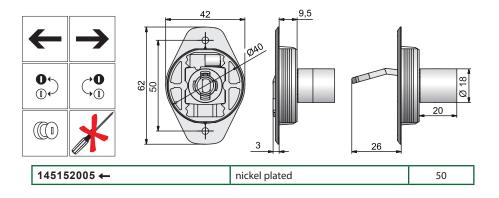
Туре 515	Order - No.	Finish	BQ

Type 515

Application example



Lock for sliding doors 515





Order - No.

Pedastal locks

Systema Top

Central locking Hettich system Top 2000 Stop Control

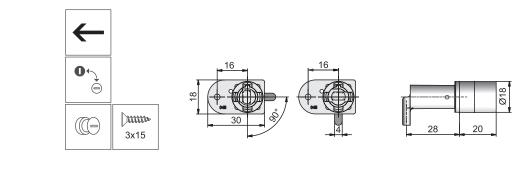


P ۲ (¹

Type 471.03

Central locking

Lock 471.03



144712035 nickel plated 50



Pedastal locks

System 42	Order - No.	Finish	BQ
Central locking			
	(1) 3x15		20 ×
Lock 421.03	144212035←	nickel plated	50

Type 47

Central locking



Lock 471.03

←			
) 3x15		20
144712	035←	nickel plated	50



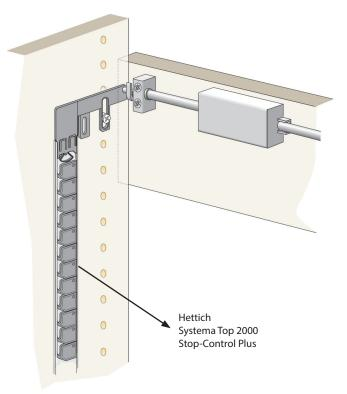
Side Filer / Central Drawer Locking

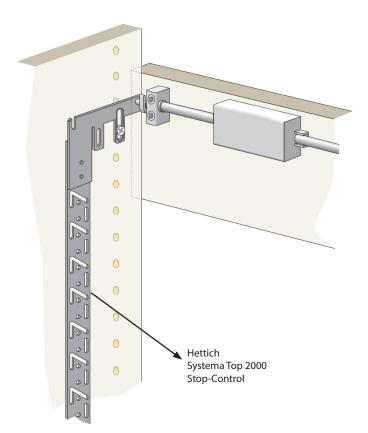
System 491

Application example



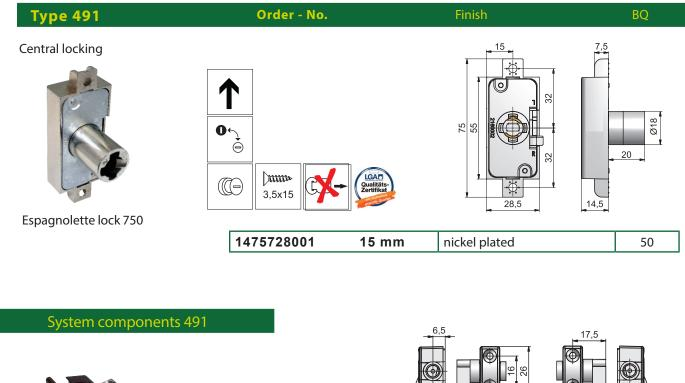








Side Filer / Drawer Locking





Type 514

464405130 ←	nickel plated	50
464405140 →	nickel plated	50

Bar 6/5

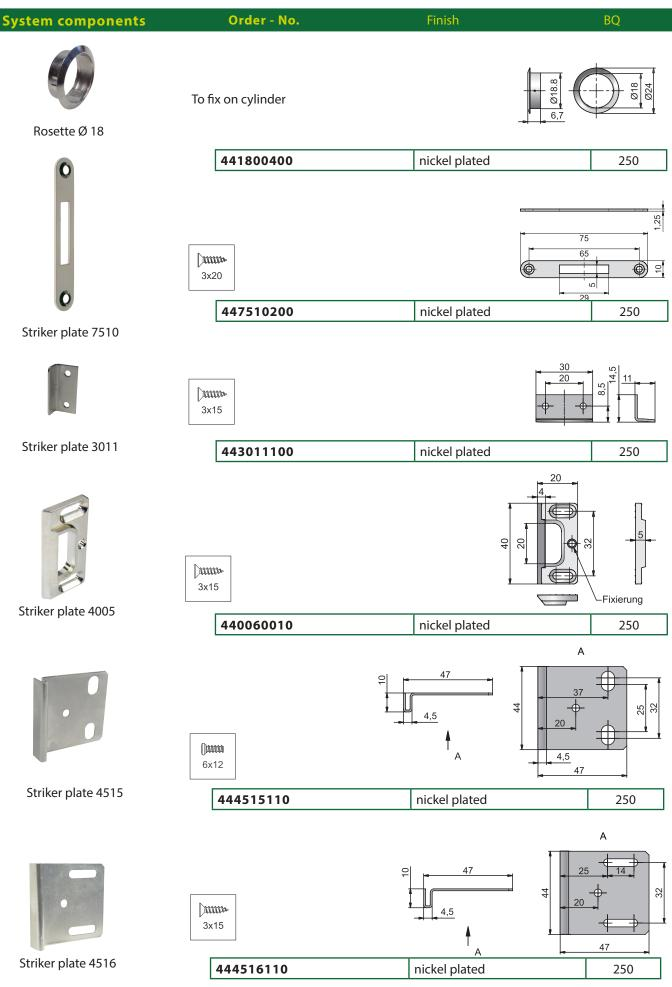
Rod lift component 513/514 Type 513 Type 514

ŝ	

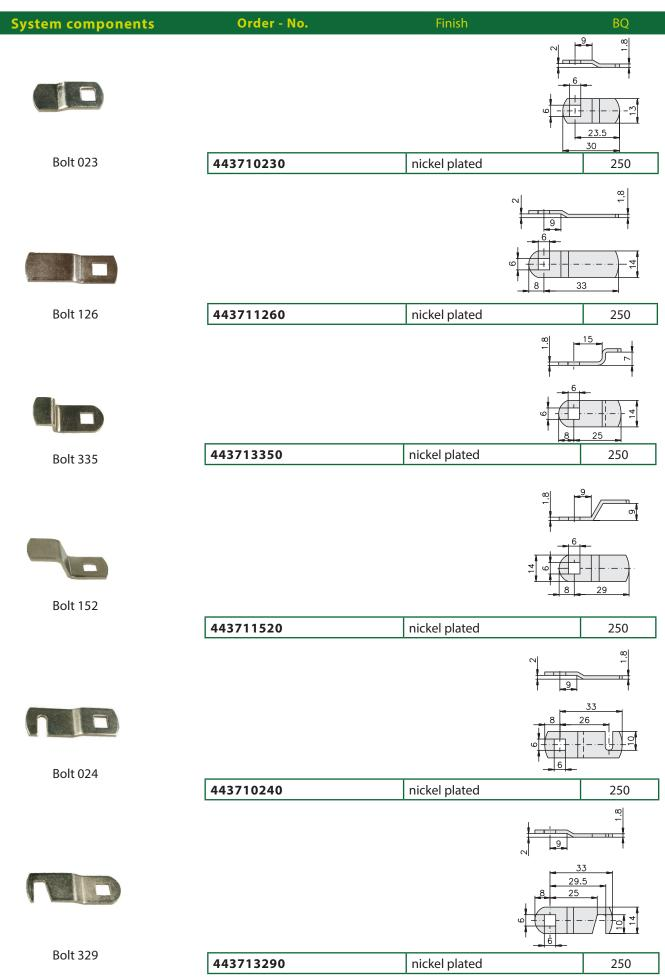
1000_

541000599	1000 mm	nickel plated	50		
Further lengths on request					

Accesories



Accesories









Open your mind!





Dial locks

